Answers



Use the diagram to determine the faces, vertices and edges of the shapes.

1)



sphere faces:

vertices: edges:

2)




rectangular pyramid

faces:

vertices:

edges:

3)



rectangular prism

faces:

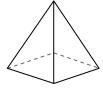
vertices:

edges:

4)



sphere



rectangular pyramid

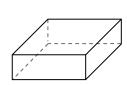
Which shape has more faces?

A.sphere

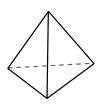
B.rectangular pyramid

C.They both have the same number of faces.

5)



rectangular prism



triangular pyramid

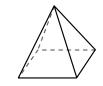
Which shape has more vertices?

A.rectangular prism

B.triangular pyramid

C. They both have the same number of vertices.

6)



rectangular pyramid



sphere

www.CommonCoreSheets.com

Which shape has more edges?

A.rectangular pyramid

B.sphere

C. They both have the same number of edges.

Answer Key

Use the diagram to determine the faces, vertices and edges of the shapes.

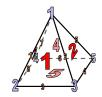
1)



sphere

faces: vertices: 0 edges:

2)

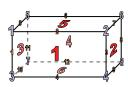


rectangular pyramid

faces: vertices:

edges:

3)



Name:

rectangular prism

faces:

vertices: 8

12

edges:

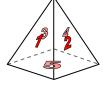
Answers

1, 0, 0

4)



sphere



rectangular pyramid

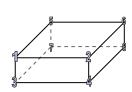
Which shape has more faces?

A.sphere

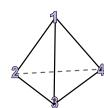
B.rectangular pyramid

C.They both have the same number of faces.

5)



rectangular prism



triangular pyramid

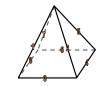
Which shape has more vertices?

A.rectangular prism

B.triangular pyramid

C. They both have the same number of vertices.

6)



rectangular pyramid



sphere

Which shape has more edges?

A.rectangular pyramid

B.sphere

C. They both have the same number of edges.