
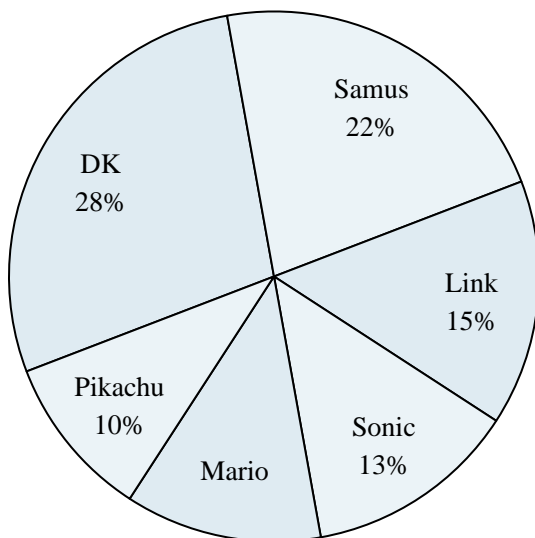




Use the graph to solve.

Time Spent on Homework

- 1) Which two subjects accounted for about half the time spent?
- 2) The most time was spent on which subject?
- 3) What percent of the time was spent working on social studies?
- 4) What is the combined amount of time spent on math and reading?
- 5) The least time was spent on which subject?

Favorite Game Character


- 6) Which character was the most popular?
- 7) What percent of people said either Sonic or DK was their favorite?
- 8) Which two characters did about half the people say was their favorite?
- 9) Which character was the least popular?
- 10) What percent of people said Link was their favorite?

Answers

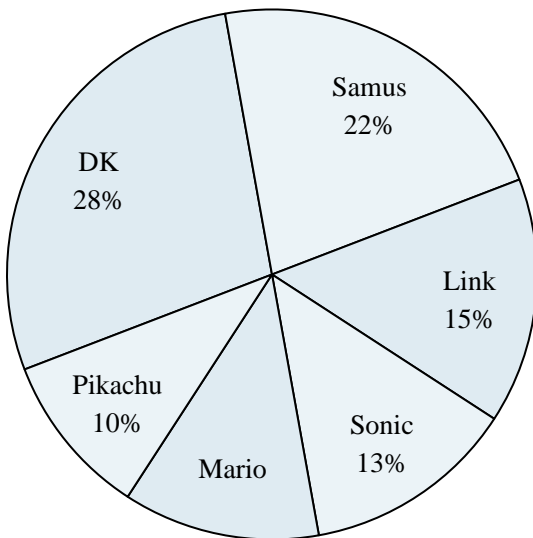
1. _____
2. _____
3. _____
4. _____
5. _____
6. _____
7. _____
8. _____
9. _____
10. _____



Use the graph to solve.

Time Spent on Homework

- 1) Which two subjects accounted for about half the time spent?
- 2) The most time was spent on which subject?
- 3) What percent of the time was spent working on social studies?
- 4) What is the combined amount of time spent on math and reading?
- 5) The least time was spent on which subject?

Favorite Game Character

- 6) Which character was the most popular?
- 7) What percent of people said either Sonic or DK was their favorite?
- 8) Which two characters did about half the people say was their favorite?
- 9) Which character was the least popular?
- 10) What percent of people said Link was their favorite?

Answers

1. **reading & spelling**
2. **reading**
3. **14%**
4. **38%**
5. **science**
6. **DK**
7. **41%**
8. **DK & Samus**
9. **Pikachu**
10. **15%**